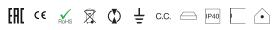
## Box\_W2 Bi Emission

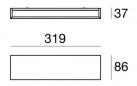


Wall Lights | 220-240 V 1 topLED 18 W DC - 19 W AC | CRI 80 9546









Technical data	
Designer	Linea Light
Construction year	2020
Туре	Wall Lights
Installation position	Wall lights
Installation environment	Indoor
Light Source	LED
Total Power	19 W
Source lumens	2370 lm
Voltage	220 - 240 V AC
Frequency	60 - 50 Hz
CCT / Tone	3000 K
Colour rendering index	80 Ra
C.C. / C.V.	AC
Safety class	1
IP	IP40
Glow wire test	650°
Direct mounting on normally flammable surfaces	Yes
CE	Yes
Driver included	Driver
Dimmable article	Phase cut
Directional	No
Tilting	No
Walk-over	No
Drive-over	No
Cable included	No
Resin potting	No
Type of light emission	Double emission
Net weight	1 Kg
Electrostatic discharge protection	No
Surge protection	No

Finishing casin	g	
Material	Iron	
Processing	Coating	
Finishing diffus	er	
Material	PMMA	
Colour	opaline	
Processing	Satin finishing	
Finishing mounting frame		
Material	Aluminium	
Colour	white	
Processing	Coating	

### Box\_W2 Bi Emission



Wall Lights | 220-240 V | 1 top LED 18 W DC - 19 W AC | CRI 80 | Base  $\bf 9546$ 

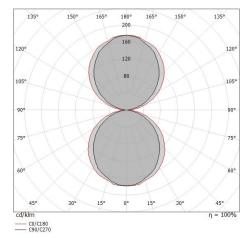
Double emission wall lights for indoor application. The warm white LED light source with a diffused light distribution is composed of 1 topled LEDs with CCT of 3000 K and a CRI 80; the source luminous flux is 2370 lm, with a 131.7 lm/W nominal luminous efficacy.

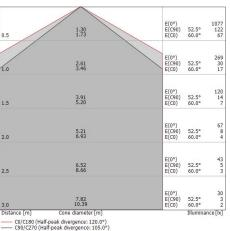
The device body is made of iron, processed by means of coating; the diffuser is made of pmma with a satin finishing treatment; the mounting frame is made of aluminium, with a white finish, processed by means of coating. The ingress protection degree is IP40; the total weight is of 1 kg.

The total absorbed power is 19 W.

The device features protection class I and can be wall lights-mounted.

Compliant with the EN 60598-1 standard and its specific provisions.





#### Energy efficiency class

This product contains 2 light sources of energy efficiency class D.

Illuminotechnical Features	
Light Output Ratio (LOR)	63 %
Source lumens	2370 lm
Delivered lumens	1510 lm
Consumption	19 W
Luminaire efficacy	79 lm/W
Colour temperature	3000 K
Standard Deviation of Colour Matching	3 Step MacAdam
Colour rendering index	80 Ra
Junction temperature (lighting fixture)	80
Standard Operating Ambient Temperature	25°C

#### LED Life / Failure Ratio

L70 B20 C0 72500h

UGR	
UGR axial	24.1
UGR transversal	26.3
X=4H   Y=8H	S=0.25H
Reflection factor	70/50/20

OPTICAL	
C90/C270 optics	105°
C0/C180 optics	120°
Light distribution simmetry	Symmetrical 2 assis

# Box\_W2 Bi Emission



Box\_W2 Bi Emission | Wall Lights | Accessories 9546





Dimmer 220-240V Code KIT0026