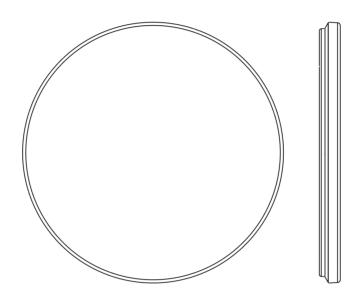
# FLOS

## CLARA

Designed by Piero Lissoni, 2014

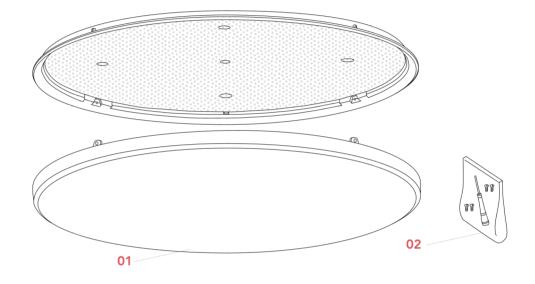
F1570009



# FLOS



EN




01. RF1570200 – Diffuser 02. RF1570100 – Kit of n. 4 diff. screws & hexagonal screwdriver

EΝ

#### CLARA F1570009

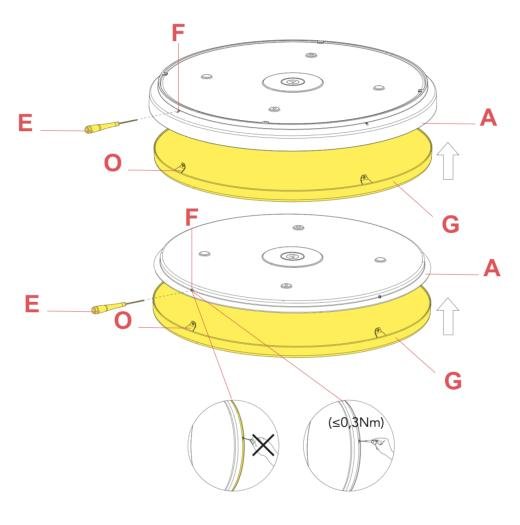
RF1570200 DIFFUSER



EN

#### CLARA F1570009

RF1570200 DIFFUSER





Assemble the diffuser (G) on the body (A) matching the diffuser's four tabs (O) with the holes in the body and re-screwing the four dowel pins (F) with the screwdriver provided. **REMARKS!!!** we recommend screwing the dowel pins (F) without forcing (≤0,3Nm) them using the screwdriver (E) provided.

EΝ

**CLARA** F1570009

### RF1570100

KIT OF N.4 SCREWS & HEXAGONAL SCREWDRIVER



EN

#### **CLARA** F1570009

### RF1570100

KIT OF N.4 SCREWS & HEXAGONAL SCREWDRIVER

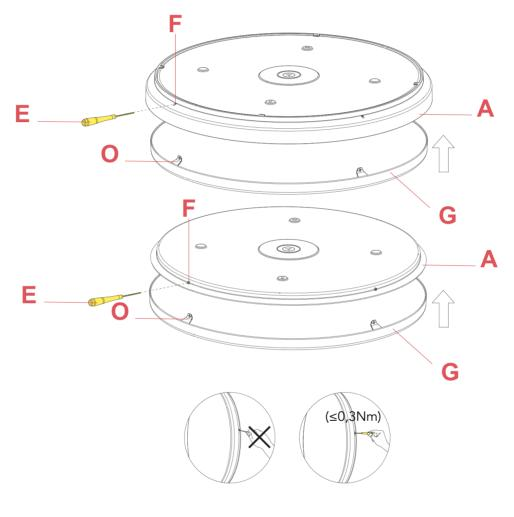


Fig.1

Assemble the diffuser (G) on the body (A) matching the diffuser's four tabs (O) with the holes in the body and re-screwing the four dowel pins (F) with the screwdriver provided. **REMARKS!!!** we recommend screwing the dowel pins (F) without forcing (≤0,3Nm) them using the screwdriver (E) provided.