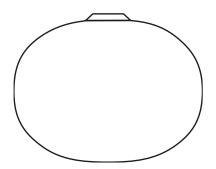
Designed by Jasper Morrison, 1999

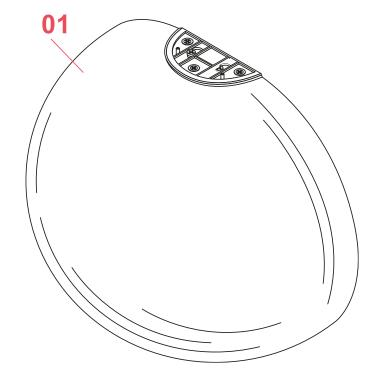
F3022000



FLOS



ΕN



01. RF3022000 - White diffuser

FLOS

GLO-BALL W F3022000

EN





EN

RF3022000 WHITE DIFFUSER

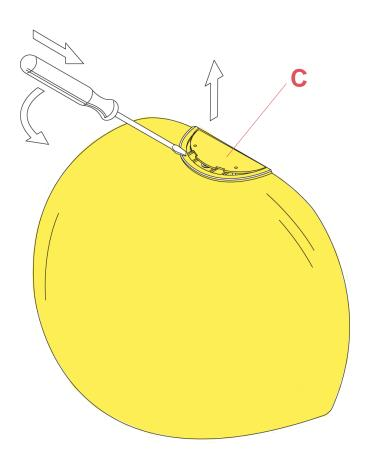


Fig.1

Remove the anti-dust screen (D) by utilizing a flat screw driver.

ΕN



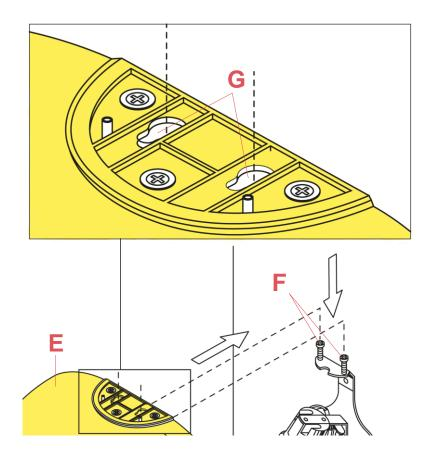
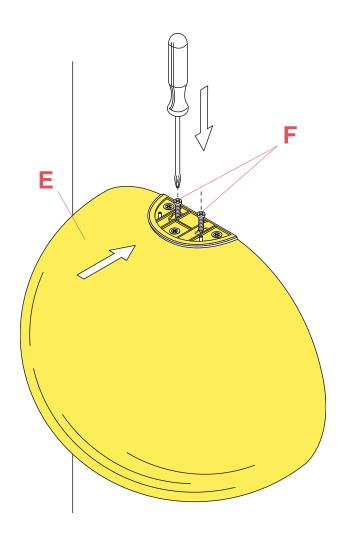


Fig.2

Position the diffuser (E) on the lamp body and insert the screws (F) without fastening yet in the slots (G).

ΕN







Push the diffuser (E) towards the wall and assemble it by fastening the screws (F).

EN



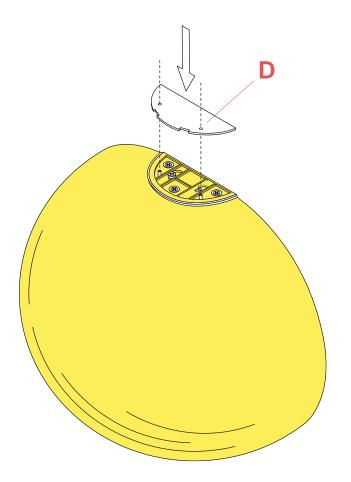


Fig.4

Position the anti-dust screen (D), ensuring to make the two holes correspond with the reference studs.