# Box\_W1 Mono Emission




Wall Lights | 220-240 V | 72 topLED 26 W DC - 28 W AC | CRI 80  $\bf 8775$ 









| Technical data                                 |                 |  |
|--|-----------------|--|
|  | Wall Lights     |  |
| Installation position                          | Wall lights     |  |
| Installation environment                       | Indoor          |  |
| Light Source                                   | LED             |  |
| Optics   | Diffused        |  |
| Light emission direction                       | upward          |  |
| Nominal power                                  | 26 W DC         |  |
| Total Power                                    | 28 W            |  |
| Source lumens                                  | 3087 lm         |  |
| Voltage  | 220 - 240 V AC  |  |
| Frequency                                      | 60 - 50 Hz      |  |
| CCT / Tone                                     | 3000 K          |  |
| Colour rendering index                         | 80 Ra           |  |
| C.C. / C.V.                                    | AC              |  |
| Safety class                                   | 1               |  |
| IP   | IP40            |  |
| Glow wire test                                 | 650°            |  |
| Direct mounting on normally flammable surfaces | No              |  |
| CE   | No              |  |
| Driver included                                | Driver          |  |
| Dimmable article                               | Phase cut       |  |
| Directional                                    | No              |  |
| Tilting  | No              |  |
| Walk-over                                      | No              |  |
| Drive-over                                     | No              |  |
| Cable included                                 | No              |  |
| Resin potting                                  | No              |  |
| Type of light emission                         | Double emission |  |
| Net weight                                     | 1 Kg            |  |
| Electrostatic discharge protection             | No              |  |
| Surge protection                               | No              |  |
| -  |                 |  |

| Finishing casing |                    |  |  |
|------------------|--------------------|--|--|
| Material         | Iron               |  |  |
| Colour           | concrete dark grey |  |  |
| Processing       | Coating            |  |  |
|                  |                    |  |  |
| Finishing diffus | er                 |  |  |
| Material         | PMMA               |  |  |
| Colour           | opaline            |  |  |

### Box\_W1 Mono Emission



Wall Lights | 220-240 V | 72 topLED 26 W DC - 28 W AC | CRI 80 | Base 8775

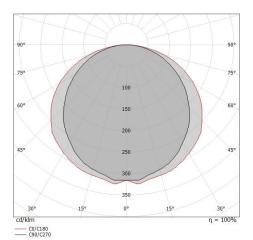
Double emission wall lights for indoor application. The warm white LED light source with a diffused light distribution is composed of 72 topled LEDs with CCT of 3000 K and a CRI 80; the source luminous flux is 3087 lm, with a 118.7 lm/W nominal luminous efficacy.

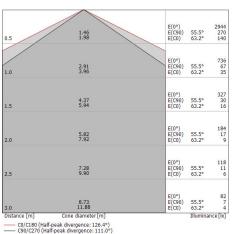
The device body is made of iron and features a concrete dark grey finish, processed by means of coating; the diffuser is made of pmma. The ingress protection degree is IP40; the total weight is of 1 kg.

The total absorbed power is 28 W.

The device features protection class I and can be wall lights-mounted.

Compliant with the EN 60598-1 standard and its specific provisions.





### Energy efficiency class

This product contains 2 light sources of energy efficiency class D.

| Illuminotechnical Features              |                |
|---|----------------|
| Light Output Ratio (LOR)                | 75 %           |
| Source lumens                           | 3087 lm        |
| Delivered lumens                        | 2334 lm        |
| Consumption                             | 28 W           |
| Luminaire efficacy                      | 83 lm/W        |
| Colour temperature                      | 3000 K         |
| Standard Deviation of Colour Matching   | 3 Step MacAdam |
| Colour rendering index                  | 80 Ra          |
| Junction temperature (lighting fixture) | 80             |
|   |                |
| Standard Operating Ambient Temperature  | 25°C           |

#### LED Life / Failure Ratio

L70 B20 C0 72500h

| UGR               |          |
|-------------------|----------|
| UGR axial         | 18.3     |
| UGR transversal   | 24.6     |
| X=4H   Y=8H       | S=0.25H  |
| Reflection factor | 70/50/20 |

| OPTICAL                     |                     |
|-----------------------------|---------------------|
| C90/C270 optics             | 111°                |
| C0/C180 optics              | 126°                |
| Light distribution simmetry | Symmetrical 2 assis |

# Box\_W1 Mono Emission



Box\_W1 Mono Emission | Wall Lights | Accessories 8775





Dimmer 220-240V Code KIT0026