## Curvè LED

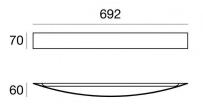


Wall Lights | 220-240 V 72 topLED 24 W DC - 30 W AC | CRI 90 1144









Finishing casing

Technical data	
Туре	Surface
Installation position	Wall lights
Installation environment	Indoor
Light Source	LED
Optics	Diffused
Light emission direction	downward and upward
Nominal power	24 W DC
Total Power	30 W
Source lumens	2980 lm
Voltage	220 - 240 V AC
Frequency	60 - 50 Hz
CCT / Tone	3000 K
Colour rendering index	90 Ra
C.C. / C.V.	AC
Safety class	1
IP	IP40
Glow wire test	650°
Direct mounting on normally flammable surfaces	Yes
CE	Yes
Driver included	Driver
Dimmable article	No
Directional	No
Tilting	No
Walk-over	No
Drive-over	No
Cable included	No
Resin potting	No
Type of light emission	Double emission
Net weight	1.490 Kg
Electrostatic discharge protection	No
Surge protection	No

Material	Aluminium
Colour	Dark brown
Processing	Coating
Finishing diffuser	r
Material	PMMA
Colour	white

### Curvè LED



# Wall Lights | 220-240 V | 72 topLED 24 W DC - 30 W AC | CRI 90 | Base 1144 $\,$

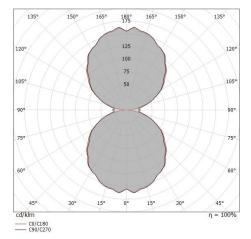
Double emission wall lights for indoor application. The warm white LED light source with a diffused light distribution is composed of 72 topled LEDs with CCT of 3000 K and a CRI 90; the source luminous flux is 2980 lm, with a 124.2 lm/W nominal luminous efficacy.

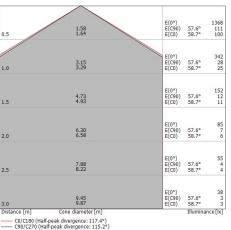
The device body is made of aluminium and features a dark brown finish, processed by means of coating; the diffuser is made of pmma with a satin finishing treatment. The ingress protection degree is IP40; the total weight is of 1.490 kg.

The total absorbed power is 30 W.

The device features protection class I and can be wall lights-mounted.

Compliant with the EN 60598-1 standard and its specific provisions.





### Energy efficiency class

This product contains 4 light sources of energy efficiency class F.

Illuminotechnical Features	
Light Output Ratio (LOR)	74 %
Source lumens	2980 lm
Delivered lumens	2211 lm
Consumption	30 W
Luminaire efficacy	73 lm/W
Colour temperature	3000 K
Standard Deviation of Colour Matching	3 Step MacAdam
Colour rendering index	90 Ra
Junction temperature (lighting fixture)	80
Standard Operating Ambient Temperature	25°C

### LED Life / Failure Ratio

L80 B20 C0 80000h

UGR	
UGR axial	12.6
UGR transversal	18.1
X=4H   Y=8H	S=0.25H
Reflection factor	70/50/20

OPTICAL	
C0/C180 optics	115°
Light distribution simmetry	Symmetrical