Tara_R



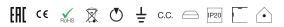
Ceiling Lights | 220-240 V 1 topLED 41 W DC - 46 W AC | CRI 90

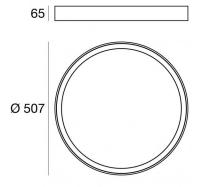
CA006DWHMDI





Technical data	
Type	Surface
Installation position	Wall lights - Ceiling
Installation environment	Indoor
Light Source	LED
Optics	Diffused
Light emission direction	downward
Nominal power	41 W DC
Total Power	46 W
Source lumens	4542 lm
Voltage	220 - 240 V AC
Frequency	60 - 50 Hz
CCT / Tone	2700 K
Colour rendering index	90 Ra
C.C. / C.V.	AC
Safety class	1
IP	IP20
Glow wire test	850°
Direct mounting on normally flammable surfaces	Yes
CE	Yes
Driver included	Driver
Dimmable article	Phase cut
Directional	No
Tilting	No
Walk-over	No
Drive-over	No
Cable included	No





opaline

Colour

Finishing casing		
Material	Aluminium	
Colour	Embossed white RAL 9003	
Processing	Coating	
Finishing diffus	er	
Material	PC	

No

No

No

Single emission 5.000 Kg

Resin potting

Net weight

Surge protection

Type of light emission

Electrostatic discharge protection



Ceiling Lights | 220-240 V | 1 topLED 41 W DC - 46 W AC | CRI 90 | Base CA006DWHMDI

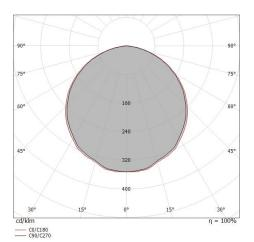
Single emission ceiling lights for indoor application. The super warm LED light source with a diffused light distribution is composed of 1 topled LEDs with CCT of 2700 K and a CRI 90; the source luminous flux is 4542 lm, with a 110.8 lm/W nominal luminous efficacy.

The device body is made of aluminium and features a embossed white ral 9003 finish, processed by means of coating; the diffuser is made of PC. The ingress protection degree is IP20; the total weight is of 5.000 kg.

The total absorbed power is 46 W.

The device features protection class I and can be wall lights or ceiling-mounted.

Compliant with the EN 60598-1 standard and its specific provisions.



0.5	1.49	E(0°) E(C90) E(C0)	56.1° 57.0°	4616 402 375
1.0	2.98 3.08	E(C0) E(C90) E(0°)	56.1° 57.0°	1154 100 94
1.5	4.46 4.62	E(0°) E(C90)	56.1° 57.0°	513 45 42
2.0	5.95 6.16	E(C0)	56.1° 57.0°	289 25 23
2.5	7.44 7.70	E(0°) E(C90)	56.1° 57.0°	185 16 15
3.0	8.93 9.24	E(0°) E(C90) E(C0)	56.1° 57.0°	128 11 10
Distance [m] —— C0/C180 (Half-p —— C90/C270 (Half-	Cone diameter [m] peak divergence: 114.0°) -peak divergence: 112.2°)		Illumina	nce [lx]

Illuminotechnical Features	
Light Output Ratio (LOR)	72 %
Source lumens	4542 lm
Delivered lumens	3280 lm
Consumption	46 W
Luminaire efficacy	71 lm/W
Colour temperature	2700 K
Standard Deviation of Colour Matching	3 Step MacAdam
Colour rendering index	90 Ra
Junction temperature (lighting fixture)	80
Standard Operating Ambient Temperature	25°C

LED Life / Failure Ratio	
L70 B20 C0 72500h	

UGR	
UGR axial	22.7
UGR transversal	22.9
X=4H Y=8H	S=0.25H
Reflection factor	70/50/20

OPTICAL	
C0/C180 optics	112°
Light distribution simmetry	Symmetrical

Tara_R



Tara_R | Ceiling Lights | Accessories CA006DWHMDI





Dimmer 220-240V Code KIT0026